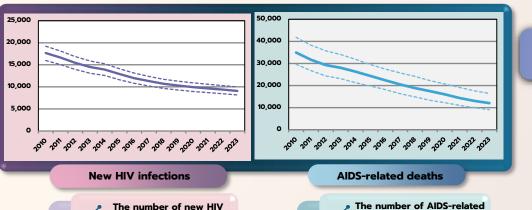
State of HIV Epidemic in Thailand in 2023



Estimation of the HIV/AIDS epidemic





from baseline 2013


57%

Overall Situation As of the end of 2023

People Living with HIV

5 7 6 , 3 9 7 cases

Child (< 15 years) : 1,868 Adult (≥ 15 years) : 574,529 (Youth 15-24 years : 27,000)



240,350 cases 336,047 cases

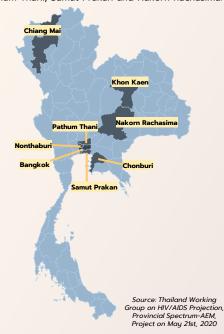
50% of new HIV cases are in 8 provinces including

infections has

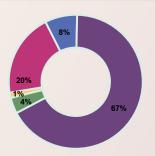
from baseline 2013

decreased by

Bangkok, Chonburi, Nonthaburi, Chiang Mai, Khon Kaen, Pathum Thani, Samut Prakan and Nakorn Rachasima.



Mode of HIV transmission among adults



Source: AEM, Project on February 14th,2024



67% Male to male sex

Spousal/Discordant couples (living together/ regular partners)

Casual sex and non-marital sex partners

4%) infected from needle sharing

1% Commercial sex

New HIV cases

9,083 cases/year

Child (< 15 years) : 51 Adult (≥ 15 years) : 9,032

(Youth 15-24 years : 4,236)

20% 80%

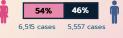
1,849 cases 7,234 cases

AIDS-related deaths

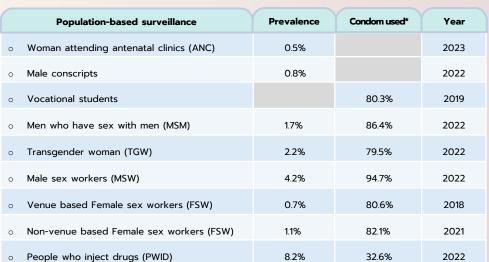
12,072 cases/year

Child (< 15 years) : 86 Adult (≥ 15 years) : 11,986

(Youth 15-24 years : 257)



Results of the HIV sentinel surveillance



* Condom used at last sex







1.72%



Discriminatory attitudes towards People Living with HIV

27.9%

The Thailand Multiple Indicator Cluste Survey (MICS) conducted in 2019





ending AIDS in 2023

HIV PREVENTION







98.8%

of pregnant women living with HIV received antiretroviral transmission of HIV.

97.3%

of infant born to HIV-infected mother received a virological test for HIV within 2 months of birth.

1.5 million

people received HIV-testing and know the results, of whom 321,581 were young people aged 15-24 years (21.1%).

30,000 26,619 25,000 16,837 20,000 13,769 15,000 10.000 6,985 **22**x 2,888 5,000 1.224 2016 2017 2018 2019 2020 2022

Number of people received oral pre-exposure prophylaxis (PrEP) increase about 22 times from 2016 to 2022.

Coverage

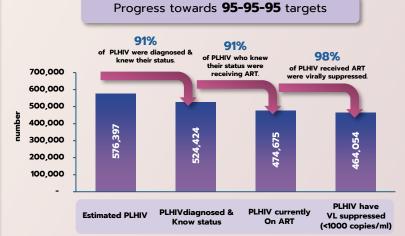


Coverage of HIV and STD prevention outreach services among key affected populations

Key populations	Number of reached	coverage (%)*
MSM	156,733	80.5
TGW	11,658	19.5
MSW	8,059	58.7
FSW	34,733	51.8
PWID	29,804	51.7

*coverage among the estimated number of key populations

HIV TESTING AND TREATMENT CASCADE



National estimates for S&D in health care setting

