

State of HIV Epidemic in Thailand in 2020

Overall Situation As of the end of 2020

People living with HIV 501,105

Child (< 15 years): 2,406 Adult (≥ 15 years): 498,699 Women : 217,765 Men : 283,340

New HIV cases 6,628 cases/year

Child (< 15 years): 55 Adult (≥ 15 years): 6,573 Women: 1,446 Men: 5,182

Mother-to-child HIV transmission rate



1.65%

HIV-related deaths 12,115 cases/year

Child (< 15 years): 117 Adult (≥ 15 years): 11,998 Women: 6,181 Men: 5,934

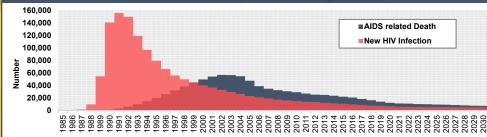


Discriminatory attitudes toward People Living with HIV

58.6%

A national survey conducted in 2014

Estimation of the HIV/AIDS epidemic

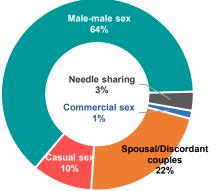


Source: Thailand Working Group on HIV/AIDS Projection, Thailand Spectrum AEM, Project on April,19th 2021



50% of new HIV cases are in 9 provinces including Bangkok, Chonburi, Nonthaburi, Chiang Mai, Khon Kaen, Pathum Thani, Samut Prakan, Nakorn Rachasima and Chiang Rai.

Mode of HIV transmission among adults



Source: AEM, Project on April, 19th 2021

97% of new infections are caused by unprotected sex among

Group on HIV/AIDS Projection, Provincial Spectrum-AEM,

Project on May, 21st 2020

- Male to male sex: 64%
- Commercial sex: 1%
- Casual sex and non-marital sex partners: 10%
- Spousal/Discordant couples (living together/regular partners): 22%
- 3% infected from needle sharing

Results of the HIV sentinel surveillance

	Population-based surveillance	Prevalence	Year
0	Woman attending antenatal clinics (ANC)	0.5%	2019
0	Male conscripts	0.7%	2019
0	Men who have sex with men (MSM)	7.3%	2020
0	Transgender woman (TGW)	4.2%	2020
0	Male sex workers (MSW)	3.8%	2018
0	Venue based Female sex workers (FSW)	0.7%	2018
0	Non-venue based Female sex workers (FSW)	2.8%	2019
0	People who inject drugs (PWID)	7.8%	2020



Thailand's progress towards ending AIDS in 2020

HIV prevention

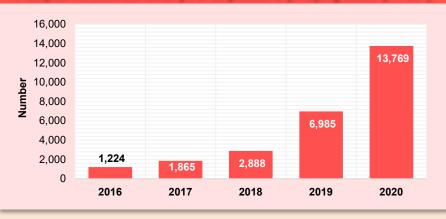
- 98% of pregnant women living with HIV received antiretroviral treatments to prevent mother-to-child transmission of HIV.
- 97.7% of infant born to HIV-infected mother received a virological test for HIV within 2 months of birth.

Coverage of HIV and STD prevention outreach services among key affected populations

Key populations	Number of reached	coverage (%)*
мѕм	103,363	64.8%
TGW	11,389	44.8%
MSW	7,190	28%
FSW	29,751	23%
PWID	10,042	23.5%

^{*}coverage among the estimated number of key populations

People received oral pre-exposure prophylaxis (PrEP)



In 2020, 13,769 people received oral pre-exposure prophylaxis (PrEP) to prevent the acquisition of HIV infection.

94% 600,000 84% 97% Number of people living with HIV 500,000 501,105 472,445 400,000 394,598 383.727 300,000 200,000 100,000 0 **PLHIV** of PLHIV know of PLHIV who of people on their status know their status treatment are are on treatment virally suppressed

HIV care and treatment

- 1,253,070 people received HIV-testing and know the results, of whom 193,784 were the key affected populations.
- 94% of PLHIV knew their status.
- 84 % of PLHIV who knew their status received antiretroviral treatment.
- 97% of PLHIV received ART and were virally suppressed.

